

GSC3505/GSC3510 Firmware Release Notes

Table of Content

FIRMWARE VERSION 1.0.1.10	3
PRODUCT NAME	3
DATE	3
FIRMWARE FILE INFORMATION	3
CHANGES SINCE FIRMWARE VERSION 1.0.1.9 BUG FIX	3
	_
FIRMWARE VERSION 1.0.1.9	
PRODUCT NAME DATE	4 4
FIRMWARE FILE INFORMATION	4
CHANGES SINCE FIRMWARE VERSION 1.0.1.6	4
BUG FIX	
FIRMWARE VERSION 1.0.1.6	5
PRODUCT NAME	5
DATE	5
FIRMWARE FILE INFORMATION	5
CHANGES SINCE FIRMWARE VERSION 1.0.1.5	5
ENHANCEMENTBUG FIX	
FIRMWARE VERSION 1.0.1.5	
PRODUCT NAME	0
DATE	6
FIRMWARE FILE INFORMATION	6
CHANGES SINCE FIRMWARE VERSION 1.0.1.3	6
ENHANCEMENT	
BUG FIX	
NEW FEATURES OVERVIEW INCOMING CALL RULES FOR EACH ACCOUNT	6
FIRMWARE VERSION 1.0.1.3	
PRODUCT NAME DATE	8 8
FIRMWARE FILE INFORMATION	8
CHANGES SINCE FIRMWARE VERSION 1.0.1.1	8
ENHANCEMENT	
BUG FIX	
NEW FEATURES OVERVIEW REGISTER BEFORE DNS SRV FAIL-OVER	8
REGISTER BEFORE DNS SRV FAIL-OVER AUTOMATIC ANSWER RINGING TIME	
BUSY TONE EXPIRATION	
BLUETOOTH VISIBILITY TIMEOUT	10
ENABLE/DISABLE HTTP ACCESS	11
ENABLE/DISABLE DNS SERVER QUERY	
AUTO MODE PLAY TIME	
FIRMWARE VERSION 1.0.1.1	14
PRODUCT NAME	14
DATE	14
FIRMWARE FILE INFORMATION CHANGES SINCE FIRMWARE VERSION 1.0.0.24	14 14
OF IT SEED OF SOLE FERNING VERTICAL VERTICAL TRANSPORTER	17



ENHANCEMENT	.14
BUG FIX	
NEW FEATURES OVERVIEW	15
MUSIC/RADIO STREAMING	.15
BLUETOOTH PIN CODE	.15
MIN/MAX TI S VERSION	



PRODUCT NAME

GSC3505/GSC3510

DATE

10/21/20

FIRMWARE FILE INFORMATION

Firmware file name: gsc3505fw.binFirmware file name: gsc3510fw.bin

MD5: 2da54332d952383b5c8e6289807999e8

CHANGES SINCE FIRMWARE VERSION 1.0.1.9

BUG FIX

• Fixed issue where GSC3505/GSC3510 wouldn't stay connected to GDMS after being factory reset via CPE.



PRODUCT NAME

GSC3505/GSC3510

DATE

07/23/20

FIRMWARE FILE INFORMATION

Firmware file name: gsc3505fw.binFirmware file name: gsc3510fw.bin

MD5: 438ec80d1e9ef473244e98b34d1a90da

CHANGES SINCE FIRMWARE VERSION 1.0.1.6

BUG FIX

- Fixed issue where you can use the serial port to change the local RTP port to outside the allowed range
- Fixed issue where bluetooth could not be turned off through provisioning
- Fixed issue where if you use mDNS, the packet shows up as PTR regardless if you select Type SRV or Type A for grandstream-cfg query
- Fixed v2 config not provisioning issues



PRODUCT NAME

GSC3505/GSC3510

DATE

05/08/20

FIRMWARE FILE INFORMATION

Firmware file name: gsc3505fw.binFirmware file name: gsc3510fw.bin

MD5: 4931d45d0693c4c290d819bddda4995c

CHANGES SINCE FIRMWARE VERSION 1.0.1.5

ENHANCEMENT

- Added the ability to generate a zip file for multiple recording files
- Added the missed calls notification on Web UI
- Optimized web UI tooltips
- Optimized the sensor functions of the device

BUG FIX

- Fixed audio issue during multicast/paging
- Fixed the whitelist/blacklist provisioning issue
- Fixed Broadsoft INVITE and BYE failover issue



PRODUCT NAME

GSC3505/GSC3510

DATE

01/20/20

FIRMWARE FILE INFORMATION

Firmware file name: gsc3505fw.binFirmware file name: gsc3510fw.bin

MD5: b7df8ddb9a5e9afbd772bb3e3d235a9e

CHANGES SINCE FIRMWARE VERSION 1.0.1.3

ENHANCEMENT

- Added the incoming rules options for each account [INCOMING CALL RULES FOR EACH ACCOUNT]
- Added Call Settings and Ringtone Settings for each account on GSC3505
- Added the error message for WPA/WPA2 password requirement
- Optimized the audio quality and improving the duplex algorithm
- Optimized some P-values that are not working on previous firmware

BUG FIX

- Fixed ring back tone issue when there is a password set for an incoming call
- Fixed P-value for provisioning blacklist and whitelist through Web UI
- Fixed the abnormality of the call waiting behavior
- Fixed some call waiting and call waiting tone issue
- Fixed LED status lights issue
- Fixed some Portuguese incorrect translation

NEW FEATURES OVERVIEW

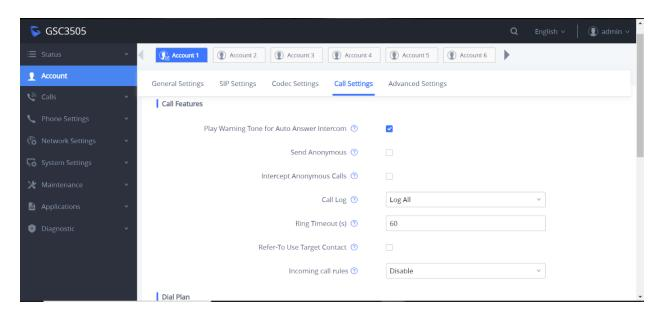
This section lists major new features and describes how to use it from the user's point of view.

INCOMING CALL RULES FOR EACH ACCOUNT

Web Configuration

This option can be found on the web UI under Account -> Account# -> Call Settings -> Incoming Call Rules.





Allow to set incoming call rules for each account registered. This configuration will over rule the global incoming call rules.

P-Value

P-Value	Description	Value Range	Default
P60044	Incoming Call Rules	0, 1, 2, 3, 4	4
P60045	Incoming Call Rules – Password	Numbers Only	



PRODUCT NAME

GSC3505/GSC3510

DATE

01/02/20

FIRMWARE FILE INFORMATION

• Firmware file name: gsc3505fw.bin

• Firmware file name: gsc3510fw.bin

MD5: 3844a6e1e043e61e87ae492a7766ecfa

CHANGES SINCE FIRMWARE VERSION 1.0.1.1

ENHANCEMENT

- Added to support failover mechanism based on DNS SRV [REGISTER BEFORE DNS SRV FAIL-OVER]
- Added the ability to delay the auto-answer [AUTOMATIC ANSWER RINGING TIME]
- Added the ability to adjust the Busy Tone Expiration [BUSY TONE EXPIRATION]
- Added a timeout when the Visible to nearby Bluetooth devices is on [BLUETOOTH VISIBILITY TIMEOUT]
- Added the option to Enable/Disable the HTTP access [ENABLE/DISABLE HTTP ACCESS]
- Added the ability to disable IP2location and Wifi Certification [ENABLE/DISABLE DNS SERVER QUERY]
- Added the ability to play/stream the music based on set schedule [AUTO MODE PLAY TIME]
- Added the ability to display date/time on the Web UI
- Added the ability to provision the audio level settings
- Added the ability to support MP3 Format files on the Music Feature
- Optimized some P-values that are not working on previous firmware

BUG FIX

- Fixed some call history issue that won't show after awhile
- Fixed Bluetooth PIN mismatching when pairing with GXP
- Fixed the Bluetooth Codec negotiation to support broadband (mSBC)
- Fixed the IPv6 issue when only enabling IPv4 only
- Fixed incorrect Time zone for "São Paulo" to UTC-3
- Fixed hold the SIP call when there is an incoming call from connected Bluetooth devices
- Fixed RTSP stream will not resume after receiving a call
- Fixed RTSP address cannot be saved when it's not in the correct format
- Fixed Dropping a call when there is a second incoming call
- Fixed the TR069 settings when configured
- Fixed Bluetooth lost connection with GVC after rebooting the GVC
- Fixed some Bluetooth configuration issue after reboot

NEW FEATURES OVERVIEW

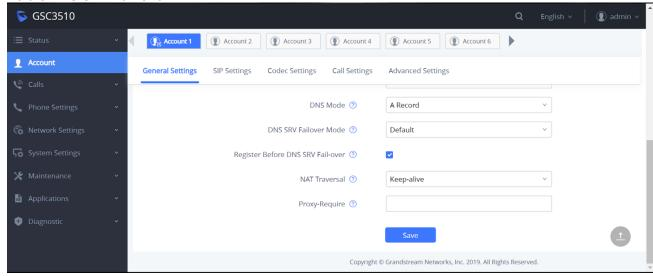
This section lists major new features and describes how to use it from the user's point of view.

REGISTER BEFORE DNS SRV FAIL-OVER

Web Configuration



This option can be found on the web UI under Account -> Account# -> General Settings -> Register Before DNS SRV Fail-Over.



Functionality

When this feature is enabled, the device will register using the outbound proxy when the SIP server is failed to get the registration.

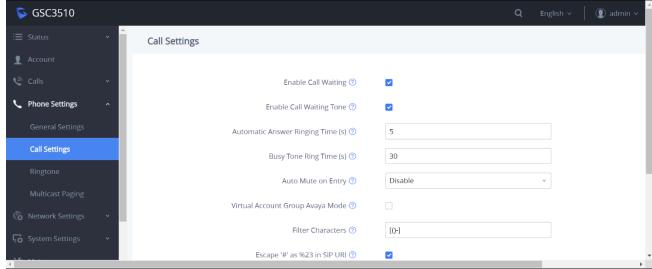
P-Value

P-Value	Description	Value Range	Default
P29095, P29195, P29295, P29395,			
P29495, P29595, P53695, P53795,			
P53895, P53995, P54095, P54195,	Register Before DNS SRV Fail-		
P54295, P54395, P54495, P54595	over for each account#	0, 1	1

AUTOMATIC ANSWER RINGING TIME

Web Configuration

This option can be found on the web UI under Phone Settings -> Call Settings -> Automatic Answer Ringing Time.





Allow the GSC to ringing for some specific time (in seconds) before auto-answering the incoming call when the Greylist set to Auto-Answer.

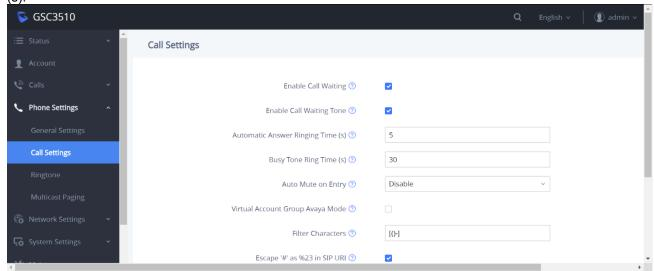
P-Value

P-Value	Description	Value Range	Default
P8486	Automatic answer ringing time	0 - 60 (seconds)	5

BUSY TONE EXPIRATION

Web Configuration

This option can be found on the web UI under Phone Settings -> Call Settings -> Busy Tone Ring Time (s).



Functionality

Configure the timeout for Busy Tone during the call.

P-Value

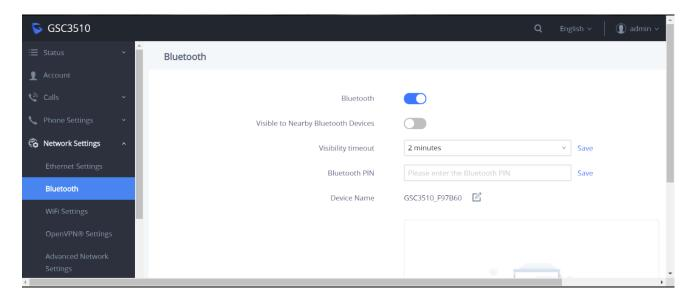
P-Value	Description	Value Range	Default
P8347	Busy Tone Ring Time (s)	0 – 120	30

BLUETOOTH VISIBILITY TIMEOUT

Web Configuration

This option can be found on the web UI under Network Settings -> Bluetooth -> Visibility Timeout.





GSC3505/GSC3510 added some options for Bluetooth Visibility timeout before the it turned back to 'Invisible' mode.

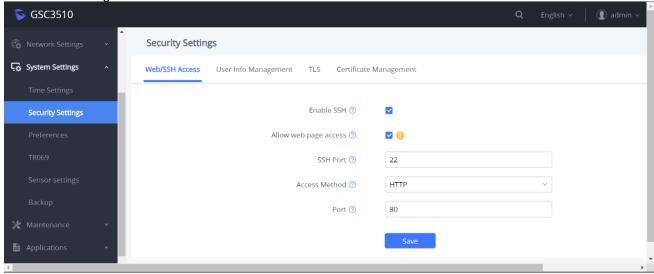
P-Value

P-Value	Description	Value Range	Default
P22331	Bluetooth Visibility Timeout	0, 2, 5, 60	2

ENABLE/DISABLE HTTP ACCESS

Web Configuration

This option can be found on the web UI under System Settings -> Security Settings -> Web/SSH Access -> Allow Web Page Access.



Functionality

Enable/disable the HTTP Access.



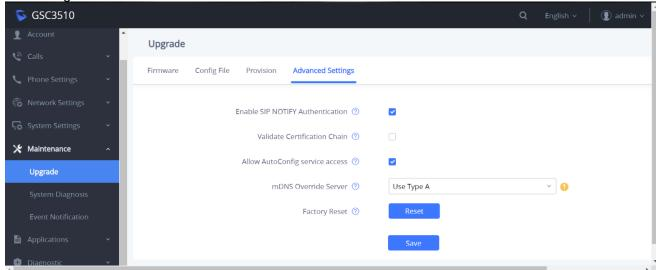
P-Value

P-Value	Description	Value Range	Default
P29605	Allow Web Page Access	0, 1	1

ENABLE/DISABLE DNS SERVER QUERY

• Web Configuration

This option can be found on the web UI under Maintenance -> Upgrade -> Advanced Settings -> Allow AutoConfig service access.



Functionality

Options to enable/disable to access the AutoConfig service from service.ipvideotalk.com

P-Value

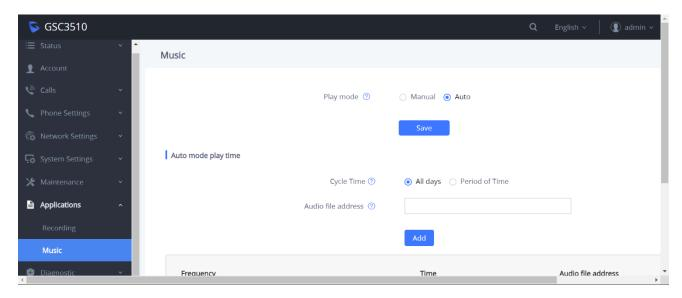
P-Value	Description	Value Range	Default
P7070	Allow AutoConfig Service Access	0, 1	1

AUTO MODE PLAY TIME

Web Configuration

This option can be found on the web UI under Applications -> Music -> Auto Mode Play Time.





To set some schedule to play/stream the music during Auto Mode.



PRODUCT NAME

GSC3505/GSC3510

DATE

9/24/19

FIRMWARE FILE INFORMATION

Firmware file name: gsc3505fw.binFirmware file name: gsc3510fw.bin

MD5: 91a540eb5b2777c810d9bf06536e66fa

CHANGES SINCE FIRMWARE VERSION 1.0.0.24

ENHANCEMENT

- Added the ability to stream Radio/Music on the device. [MUSIC/RADIO STREAMING]
- Added pairing PIN code with Bluetooth device. [BLUETOOTH PIN CODE]
- Added minimum & maximum TLS version. [MIN/MAX TLS VERSION]
- Added a prompt to restart the device after modifying PNP (3CX) Auto Provision
- Added an ability to adjust the volume during playing the radio/music
- Changing "DATE" for the time display under call history and recording files to "TIME AND DATE"
- Optimized web UI prompts
- Optimized the audio quality

BUG FIX

- Fixed the calling prompt after ended the call from GVC when connecting using Bluetooth
- Fixed the inconsistency the volume during an active call
- Fixed the duplication issue when adding the numbers to the whitelist/blacklist
- Fixed adding a contact from the call history if the contact already existed in contact list
- Fixed call history does not refresh automatically
- Fixed unable to save the audio file address when editing both audio file address and play mode
- Fixed non-stop playing music when modifying the audio file address during the playback
- Fixed some DHCP issues after rebooting the device
- Fixed failing automatically downloads contacts after download interval
- Fixed failing to get a network address when using PPPoE
- Fixed some error when displaying the time on recording file
- Fixed the password input name shown as SSID in MAC&PEM
- Fixed the display name when the detected Bluetooth devices is using Chinese characters
- Fixed not displaying the second incoming call interface
- Fixed abnormality when unplugging/plugging the internet cable or switching networks
- Fixed some DTMF issue during call
- Fixed unable to delete a contact after 2000 contacts
- Fixed successfully saved the configuration when the IP, subnet mask, and default gateway are empty on when using Static IP



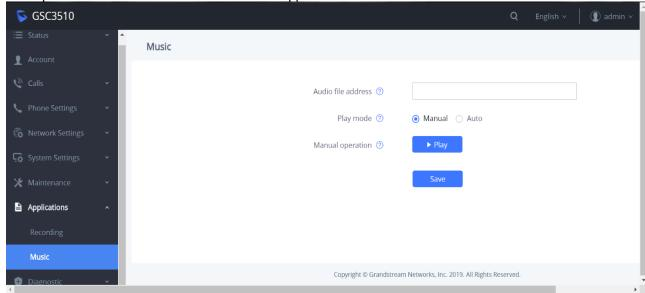
NEW FEATURES OVERVIEW

This section lists major new features and describes how to use it from the user's point of view.

MUSIC/RADIO STREAMING

• Web Configuration

This option can be found on the web UI under Applications -> Music.



Functionality

Allow to stream a radio using RTSP address, for example: rtsp://ip address/musicFile.ts. Also, allow to play an audio file that is in RTSP format (.ts) or a RTSP format file converted from MP3 format.

P-Value

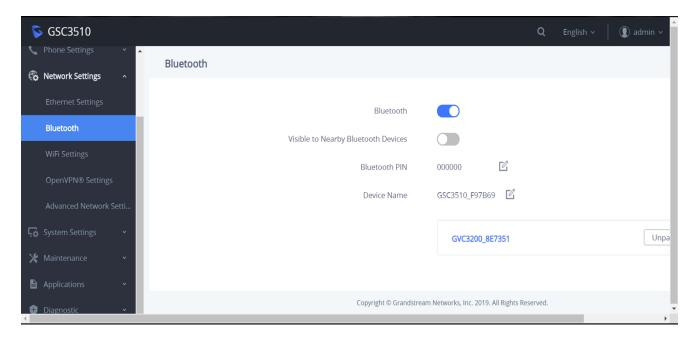
P-Value	Description	Value Range	Default
P953	RTSP Server Path	Coo Config tomplete for full value list	
P22328	RTSP Play Mode	See Config template for full value list	0

BLUETOOTH PIN CODE

Web Configuration

This option can be found on the web UI under Network Settings -> Bluetooth -> Bluetooth PIN





GSC3505/GSC3510 added support a PIN Code when connecting with Bluetooth devices.

P-Value

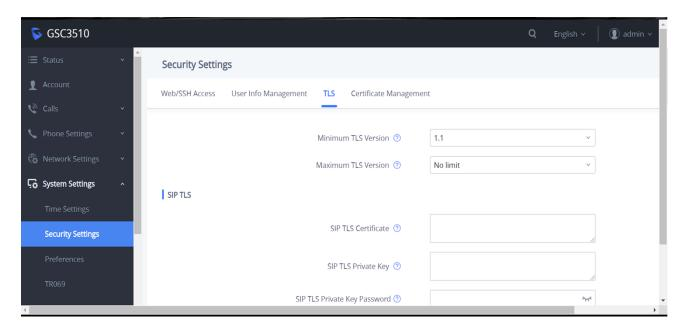
P-Value	Description	Value Range	Default
P22291	Bluetooth Pair Pin Code	Numbers only	

MIN/MAX TLS VERSION

• Web Configuration

This option can be found on the web UI under System Settings -> Security Settings -> TLS -> Minimum TLS Version / Maximum TLS Version.





Allow the GSC3505/GSC3510 to accepting the connection from the lower TLS version.

P-Value

P-Value	Description	Value Range	Default
P22293	Minimum TLS Version	See Config template for full value list	11
P22294	Maximum TLS Version	See Config template for full value list	99